JYACHTS.

JD Yachts 80 The Esplanade Weymouth Dorset United Kingdom DT4 7AA Tel: +44 (0)1305 766 504



PRINCESS V48 BLACK PEARL

GBP 579,950 INC TAX

MAIN CHARACTERISTICS

Year: 2015

Hull Colours: Dark Blue

Lying: Portland, UK

Engine(s): 2 x 435 HP Diesel Volvo IPS 600

Hours: 352

Length: 15.58 m / 51' 1"

Beam: 4.110 m / 13' 6"

Draft: 1.140 m / 3' 9"

Weight: 16 tons

Fuel Capacity: 1325 litres / 291 gallons

Water Capacity: 364 litres / 80 gallons

Accommodation: 6 berths in 2 cabins

EXTRAS

- Cruisair Reverse Cycle Air-Conditioning Throughout
- Upgraded ONAN 11Kw Generator (233.6 hours July 2023)
- Hi-Lo Bathing Platform
- Volvo Penta Joystick Control
- Side-Power Bow Thruster (with remote control)
- Stern Facing Camera
- Remote Control for Lewmar Anchor Winch
- Additional 10m of 10mm Anchor Chain (total 50m)
- Cockpit Sun Awning with complete Full Height Cockpit Cover
- Raymarine HybridTouch 15.4" Colour Multifunction Display
- Raymarine Autopilot
- Fish Finder
- AIS
- Teak Laid Bathing Platform
- Teak Laid Cockpit
- Teak Laid Side Decks
- Saloon 28" LED TV with Fusion MS-AV700iMet
- Owners Stateroom 28" LED TV with a Fusion MS-AV700i Radio/DVD/MP3 stereo with Bluetooth facility
- Forward Guest Cabin 22" LED TV with Fusion MS-AV700i Radio/iPod/MP3 with Bluetooth facility
- Radio/DVD/MP3 stereo with Bluetooth facility
- Underwater Lights
- Dimmer Switch for Deck Saloon lighting
- Dimmer Switch for Lower Dinette lighting
- Dishwasher in Galley (drawer type-6 place setting)
- · Lower Dinette to convert to double berth
- Mosquito screens for all opening portholes
- Cockpit Wetbar with Griddle
- Additional Fridge to Saloon
- Rovere Oak Interior Wood Gloss finish
- Saloon, Galley and Helm floors are Walnut
- Scissor berths in Forward Cabin in place of double berth
- Sunroof blinds
- 3 x Triangle cushions for back rests for sunbathers
- Windscreen Cover
- Bar heater in engine room
- 6 x Princess Cups
- 6 x Princess Sorcers
- 6 x Princess Plates (medium size)
- 6 x Princess Plates (large size)
- 6 x Princess Bowls

STANDARD SPECIFICATION

STANDARD EQUIPMENT

Power-assisted steering system

Volvo joystick manoeuvering control

24v DC/240v AC electrical system

240v shore power with 40-amp float battery charger

Remote control electric anchor winch

Electro-hydraulic trim tabs

VHF with DSC R/T

Speed and distance log

Echo sounder with alarm

Remote control searchlight

Combination microwave/conventional oven/grill

Refrigerator with deep freeze compartment

Electric quietflush toilets

Saloon and cockpit stereo CD/radio

Teak-laid transom platform/cockpit deck/stairs to side decks

DECK FITTINGS

Reversible electric anchor winch with foredeck and helm position controls

Self-stowing 20kg/44lb Delta anchor with 40m chain

Stemhead roller with automatic anchor launch and retrieve

Stainless-steel bow, stern and spring cleats

Stainless-steel pulpit and guard rails

Stainless-steel coachroof handrails

Foredeck hatch with integrated skylight

PVC rubbing band with stainless-steel insert

Full set of IMCO navigation lights

Riding light

Remote control searchlight

Twin electric horns

Fuel and water fillers

COCKPIT

Self-draining

U-shaped seating/dining area

Teak table

Overhead and low level courtesy lights

Tonneau cover

Stainless-steel grabrails

Transom hatch to stern lazarette

Access hatch to engine room

220/240v shore support inlet in locker

Life raft locker

Transom platform with integrated swimming ladder (with optional electro-hydraulic raise/lower mechanism)

Twin transom doors

Hot and cold shower

Storage lockers

HELM POSITION

Helm seat with sit/stand facility

Full engine instrumentation

Fuel gauges

Single-lever engine controls

Joystick maneuvering control

Rudder position indicator

Power-assisted steering system and adjustable steering wheel

Remote control anchor winch

Trim tab controls with indicators

VHF with DSC R/T

Speed and distance log

Echo sounder with alarm

Remote control searchlight

High speed compass

Horn button

Chart area

Twin windscreen wipers

Windscreen freshwater pressure wash

Bilge pump controls with visual 'pump running' indicator (3)

UPPER SALOON

U-shaped sofa

Dining table

Cocktail cabinet

Refrigerator

Overhead downlighters

Electric opening roof

Triple stainless-steel framed sliding doors to cockpit

Radio/CD/MP3 with saloon and cockpit speakers

Timber-laid flooring

LOWER SALOON

L-shaped sofa

Table

Storage lockers

Overhead downlighters

Main electrical control panel with battery isolation switches

Opening portlights (2)

GALLEY

Avonite (or similar) worktop

3 ring electric hob

Stainless-steel sink with Monobloc mixer tap

Combination microwave/conventional oven with grill

Full size refridgerator with separate freezer

Waste bin

Storage cupboards, drawers and lockers

Timber-laid flooring

Under floor storage bin

Opening portlights

OWNERS STATEROOM

Large double bed with drawers below

Wardrobe with shelves

Drawers and storage lockers

Overhead and individual berth lights

Sofa

Dressing table

Panoramic trapezoidal windows in toughened glass with opening ports

En-suite bathroom:

Avonite worktop

Wash basin with Monobloc mixer tap

Separate stall shower with extractor

Mirror

Storage locker

Opening portlight

FORWARD GUEST CABIN

Scissor Berths with drawers below

Wardrobe

Deck hatch with integrated fly screen and blind

Storage lockers

Downlighters and individual berth lights

Trapezoidal side windows with opening ports

En-suite bathroom:

Wash basin with Monobloc mixer tap

Separate stall shower with extractor

Mirror

Storage locker

Opening portlight

POWER AND DRIVE SYSTEMS

Power-assisted steering

Electronic engine controls

Joystick manoeuvering system
Volvo active corrosion protection system
Engine room extractor fans with electronic time delay
Trim tabs with indicators
Engine room lighting

ELECTRICAL SYSTEMS

24 Volt:

4 x heavy-duty batteries for engine starting

4 x heavy-duty auxiliary batteries

Engine alternators charge via split charge relays to isolate engine start batteries from auxiliaries 40-amp 24v float battery charger

Battery paralleling system (for engine start back-up)

Remote battery master switches with control switch at main panel

Circuit breakers on all circuits

220/240 Volt:

Shore support inlet (32A)

Power points in owner's stateroom, forward guest cabin, galley (double), lower and upper saloon

Polarity check system

Earth leakage safety trip

Shaver points in both bathrooms

FUEL SYSTEM

Twin fuel tanks (in NS8 marine grade alloy) with interconnection system

Fuel fillers on both side decks

High-capacity fuel filter/water trap

Remote fuel cocks in cockpit locker

Fuel gauges on helm console

WATER SYSTEM

Water heated by engine and 240v immersion heater Automatic water pump with filter Main circuit breaker at switch panel Water level gauge Deck filler

FIRE EXTINGUISHERS

Automatic fire extinguisher in engine room and generator space

BILGE PUMPS

Automatic electric bilge pumps with manual override (3 in all)

High-capacity manual bilge pump with valve system and suction points in engine room and accommodation space

OWNER COMMENTS

IPS Drives Serviced 2023 (serviced every other year) Engines Serviced 2022 (serviced every other year) Williams 285 Tender available under separate negotiation with chocks, straps and cover.





































































































































DISCLAIMER

Whilst every care has been taken in the preparation of these particulars, their accuracy is not guaranteed. They are intended as guides only and as such do not constitute a part of any contract. A prospective purchaser is advised to check all particulars and where appropriate and at his own expense to employ a qualified marine surveyor to carry out a survey and/or to have an engine trial conducted, which if conducted by us shall not imply any liability on our part. All dimensions, performance figures & range notes given are approximate and should be treated as a guide only. Pictures may be from a brochure or of a similar vessel. Engine hours shown are correct at the time of preparation of the particulars, but will vary with usage. Availability of specific vessels may be subject to change, we therefore recommend you call for confirmation. N.B. Ribs, dinghies, water toys and out-board engines are not included in the sale unless other wise stated.

+44 (0) 1305 766 504 SALES@JDYACHTS.COM © JD YACHTS 2002 - 2024. ALL RIGHTS RESERVED.



