JYACHTS.

JD Yachts 80 The Esplanade Weymouth Dorset United Kingdom DT4 7AA Tel: +44 (0)1305 766 504 sales@jdyachts.com



SUNSEEKER MANHATTAN 65

EUR 1,299,000 INC TAX

MAIN CHARACTERISTICS

Year:	2015
Hull Colours:	White
Lying:	Alcudia, Spain
Engine(s):	2 x 1200 HP Diesel VOLVO PENTA IPS
Hours:	1350
Length:	21.07 m / 69' 2"
Beam:	5.130 m / 16' 10"
Draft:	1.600 m / 5' 3"
Weight:	38 tons
Fuel Capacity:	2900 litres / 637 gallons
Water Capacity:	816 litres / 179 gallons
Accommodation:	8 berths in 4 cabins

EXTRAS

- · Additional pair of oval cleats
- Additional wireless VHF handset
- Air con European spec also in crew cabin
- · Besenzoni hydraulic and telescopic gangway 3.5 mt
- Bimini Top hydraulically operated in stainless steel with black canvas
- · Bow sunbathing cushions with folding backrest
- Bow thruster Sleipner
- Camera monitoring and docking system
- Cockpit teak table on Stainles Steel base and Wetbar in cockpit
- Dinghy inflator & socket
- Drawer fridge in master cabin
- Electric cooling unit on Fly
- Flybridge seats and wetbar covers Flybridge teak table
- Fusion Marine system for outside
- Galley fully equipped with: Waeco dual voltage fridge/freezer, integrated microwave/oven, ceramic hob, dishwasher, galley granite upgrade
- Generator Onan 17.5 KW
- Harman Kardon 2.1 cinema sound system linked to TV cabin with Bluetooth in saloon
- Hydraulic lifting platform with max capacity 450 kilos
- Interior in Black Amnerican Walnut gloss finish
- Low level LED side deck lights 13 per side
- Lower saloon coffee table with leather insert
- Master cabin layout modified on port side with sofa replacement
- Rear camper in Sumbrella
- Roman blinds in saloon, galley, master cabin, guest cabins, toilets
- Safe digital lock in master cabin
- Search light single beam dual station
- Simrad AISNAIS 400
- Simrad Autopilot dual station with AC12 pilot computer
- Simrad IS40 colour speed/depth multifunctional display on the 2 consolle
- Simrad NSS16 Evo2: 2 x 16" multifunctional colour radar chartploitter on lower
- consolle and 2 x 12" colour repeater on fly consolle and GPS antenna with 6kw
- 51" open scanner
- Simrad RS90 VHF with DSC with second station on Fly
- Simrad Halo 4 Pulse
- Sprung matress in master cabin
- Stainless steel bathing ladder
- Stern docking captans
- Teak decking
- Toilet Sealand
- TV Samsungs in all cabins with Sat System
- Two fires hob in Flybridge wetbar
- Underwater lights x 4
- Upgrade for exterior fabrics
- Volvo penta DPS system incl. 7" dual station display on each consolle
- Water maker Idromar 180 lt/h

- Windscreen covers
- Wine cooler
- Yacht controller
- Minibar fridge in master cabin
- Wi-Fi router for both SIM and Marina connection

STANDARD SPECIFICATION

CONSTRUCTION

Hand-laid GRP Gel coat including stripes Isophthalic polyester skin coat with powderbound mat Stitched multi-axial reinforced single-skin bottom Balsa-cored hull topsides and deck Hull stiffened with longitudinal stringers supported by transverse bulkheads and floors

DECK

8 deck cleats in stainless steel Delta anchor and 60m chain (galvanised) Electric winch and capstan 24v with deck and cockpit controls 24v Stemhead roller and anchor stop Self-draining chain locker-fender stowage Pulpit and cockpit rails in stainless steel Stainless steel fendering with rubber insert IMCO navigation lights 3 pantograph wipers 24v, windscreen washers Ensign staff and socket Remote spotlight 24v Curved safety glass windscreen

FLYBRIDGE & AMP; FLYBRIDGE HELM

Self-draining Deflecting front screen Hydraulic steering Chrome steering wheel Duplicate engine controls and instrumentation Compass Trim tab control Echo sounder and speedlog repeaters Bow thruster control Autopilot and GPS navigator controls 12v socket Instrument cover Upholstered seating Storage below seats Cockpit table Sunbathing area forward Stainless steel guard rails and grab rails Glass holders Radio/CD remote control Two external marine speakers Low-level courtesy lights

AFT COCKPIT

Self-draining Molded staircase to flybridge Transom storage locker Upholstered seating Transom safety gates Engine room access hatch Overhead lighting 24v Low-level courtesy lighting 24v Two external marine speakers Teak-laid cockpit and steps

SALOON

Lower saloon seating port and starboard Coffee table Drinks cabinet Stainless steel sliding cockpit door to aft deck Television 40" DVD/Blu-ray cinema sound system iPod radio for external speakers Overhead lighting 24v 2 x double Sockets Choice of lacquered interior finishes and veneer Scatter cushions Fitted carpet

GALLEY

Sink and drainer Hot and cold water Electric refrigerator Electric freezer Ceramic hob Hob extractor fan Microwave combination oven Rubbish bin Cupboard and drawer storage Double AC socket x 2 Overhead lighting 24v

MASTER AFT CABIN

Double berth 2 reading lights 24v Bedside and outboard cupboards Settee Overhead lighting 24v Panoramic side windows with opening portholes and blinds

Double AC socket x 2 Television 32" Fitted carpet Walk-in hanging wardrobe with mirror Door to en suite toilet/shower

MASTER AFT CABIN EN-SUITE

Electric toilet Avonite counter top Mirrored vanity unit Washbasin and tap Hot and cold water Soap dispenser Toothbrush and glass holder Towel ring, towel rail and towels Separate shower compartment Extractor fan Overhead lighting 24v Opening porthole Shaver socket 240/110v

VIP FORWARD STATEROOM

Double berth Drawers and storage beneath Wardrobe Overhead lighting 24v 2 x reading lights 24v 2 x opening portholes with mosquito screens and blinds Deck hatch with screen Two double 240v AC sockets Television 32" Fitted carpet Door to en suite toilet/shower

FORWARD STATEROOM EN-SUITE

Electric toilet Avonite counter top Mirrored vanity unit Washbasin and tap Hot and cold water Soap dispenser Toothbrush and glass holder Towel ring, towel rail and towels Separate shower compartment Extractor fan Overhead lighting 24v Opening porthole Shaver socket 240/110v

PORT & AMP; STARBOARD GUEST CABINS

2 single berths (one twin, one bunk) Bedside table with drawer 2 reading lights Under-berth stowage Full hanging mirrored wardrobe Overhead lighting 24v Opening porthole with mosquito screen and blind Double AC socket Door to en suite shower room Television 22" Fitted carpet

GUEST SHOWER AND TOILET/DAY HEAD

Electric toilet Avonite counter top Mirrored vanity unit Washbasin and tap Hot and cold water Soap dispenser Toothbrush and glass holder Towel ring, towel rail and towels Separate shower compartment Extractor fan Overhead lighting 24v Opening porthole Shaver socket 240/110v

ENGINES

Soundproofing throughout Aluminium fuel tanks with electric sender units Fuel filters/water separators to engines Fuel filters/water separators to generators Automatic bilge and flood pumps with high-level alarms Generator exhaust silencers and water separators Engine exhaust dry risers and water injection Strainers to all raw water inlets Power steering – hydraulic control steering Trim tabs hydraulic control unit Air intakes fitted with emergency shutdown flaps (automatically operated) Air distribution fans (DC) Air extraction fans (DC) fitted with butterfly shutdown dampers Exhaust gas temperature sensor Engine room fire extinguishing system (FM200)

ELECTRICAL SYSTEMS

Generator with underwater silent exhaust AC dockside connection Main DC and AC electrical circuits protected by re-settable circuit breakers Galvanic isolator 4 batteries for engine starting 24v circuit 6 batteries for domestic power 24v circuit 2 batteries for generator starting 12v circuit Battery coupling system Battery switches controlled from locker in cockpit Alternator split charging system Battery charger for 24v circuits Battery charger for 12v circuits Water heater Overhead lighting 24v AC electrical outlet sockets throughout the boat 24v hand light and cable












































DISCLAIMER

Whilst every care has been taken in the preparation of these particulars, their accuracy is not guaranteed. They are intended as guides only and as such do not constitute a part of any contract. A prospective purchaser is advised to check all particulars and where appropriate and at his own expense to employ a qualified marine surveyor to carry out a survey and/or to have an engine trial conducted, which if conducted by us shall not imply any liability on our part. All dimensions, performance figures & range notes given are approximate and should be treated as a guide only. Pictures may be from a brochure or of a similar vessel. Engine hours shown are correct at the time of preparation of the particulars, but will vary with usage. Availability of specific vessels may be subject to change, we therefore recommend you call for confirmation. N.B. Ribs, dinghies, water toys and out-board engines are not included in the sale unless other wise stated.

+44 (0) 1305 766 504 SALES@JDYACHTS.COM © JD YACHTS 2002 - 2025. ALL RIGHTS RESERVED.





