09/15/2025 PRINCESS 68

# JYACHTS.

JD Yachts 80 The Esplanade Weymouth Dorset United Kingdom DT4 7AA

Tel: +44 (0)1305 766 504 sales@jdyachts.com



# **PRINCESS 68**

EUR 1,750,000 INC TAX

# **MAIN CHARACTERISTICS**

Year: 2016

Hull Colours: White

Lying: Antibes, France

Engine(s): 2 x 1400 HP Diesel MAN V12

Hours: 1350

Length: 21.25 m / 69' 9"

Beam: 5.380 m / 17' 8"

Draft: 1.580 m / 5' 2"

Weight: 41 tons

Fuel Capacity: 4100 litres / 901 gallons

Water Capacity: 836 litres / 184 gallons

Accommodation: 8 berths in 4 cabins

# **EXTRAS**

- 2 X Raymarine HybridTouch MFD Chartplotter Displays to both Helm Stations
- Raymarine Open Array Scanner
- Onan 19.5Kw Generator
- Sleipner Vector Fin Stablisers
- Yacht Controller
- Variable Speed Bow & Stern Thrusters
- Reverse Cycle Air Conditoning (Tropical Specification) to all Cabins inc. Crew Cabin
- Eberspacher D5L Windscreen Demister to Lower Helm
- Starlink
- Walnut Flooring to Galley
- Heated Towel Rail to Master Stateroom En-Suite
- Galley and Bathroom Worktops in Carrera White Gloss
- Foredeck Coffee Table

## STANDARD SPECIFICATION

#### **DECK EQUIPMENT**

Teak-laid transom platform, cockpit deck, flybridge, flybridge stairway and stairs to side deks Self-stowing 40kg/88lbs Reversible electric anchor winch with foredeck, helm position and flybridge controls

Stainless-steel cleats, fairleads and handrails Twin electric-powered sternline mooring winches Freshwater deck/anchor wash Foredeck escape hatch

Foredeck seating and sunbathing area

Fender lockers and foredeck rope locker LED deck level lighting

#### **COCKPIT**

U-shaped seating and teak folding table

Twin transom gates leading to bathing platform with electro-hydraulic raise/lower mechanism Foldaway swimming ladder
Hot and cold shower
Transom seat in teak with storage locker

Lockable gas strut assisted hatch to engine room and lazarette

Access to aft lazarette/optional crew cabin via transom door Liferaft stowage locker Cockpit cover

#### **DECK SALOON**

Triple opening stainless-steel framed sliding doors to aft cockpit with integrated hinging window aft of galley

U-shaped sofa and coffee table

Two-seater sofa

L-shaped seat opposite helm area with electric opening window to port

Entertainment centre incorporating 46" LED TV on electric raise/lower mechanism and DVD, radio/MP3 system with surround sound system
Sideboard unit with bottle and glass storage, refrigerator and icemaker
Separate access to master stateroom

Aft dining area

#### OWNERS STATEROOM

Large double bed with drawers below

Twin wardrobes with shelves Dressing table

Sofa

40" LED TV and DVD, radio/MP3 system with surround sound

Overhead and concealed lighting En suite bathroom

#### **FORWARD GUEST CABIN**

Large double bed with drawers below

Wardrobe with shelves
Dressing table with stool
Deck hatch with skylight and blind

Overhead and individual berth lights En suite bathroom

#### PORT AND STARBOARD GUEST CABINS

Two single beds (with the option of powered conversion to double)
Wardrobe with shelves
Storage lockers and drawers
Overhead and concealed lighting

En suite bathroom (with day access to starboard bathroom)

#### **OPTIONAL AFT CABIN**

Two single beds with storage below Wardrobe with shelf Storage lockers and drawers Overhead and individual berth lights En suite bathroom with stall shower

#### **GALLEY**

4-zone ceramic hob
Combination microwave/conventional oven with grill

Twin stainless-steel sinks with mixer tap Full height fridge/freezer Dishwasher Storage lockers, cupboards and drawers

#### **PROPULSION**

5-bladed propellers in nickel aluminium bronze

#### PRINCESS 68

Bow thruster (170kgf/375lbf)

Power-assisted electro-hydraulic steering system with hydraulic back-up

Electronic engine and gear shift controls

Dripless shaft seals

Engine room extractor fan with electronic time delay

#### **ELECTRICAL SYSTEMS**

24 Volt

- 4 x heavy duty batteries for engine starting
- 4 x heavy duty auxiliary batteries

80 amp battery charger charges both banks of batteries via an automatic switch charging system Remote battery master switches with control switch at main panel LED lighting throughout

220/240 Volt

11kW diesel generator in own sound shield with water cooled specially silenced exhaust

63-amp shore support inlet

Earth leakage safety trip, polarity check system, circuit breakers on all circuits Power points in all areas

#### **FLYBRIDGE**

Dual station instrumentation, controls and alarm system including VHF/RT, speed and distance log, echo sounder with alarm and autopilot

U-shaped seating area with teak table

L-shaped seat (converts to sunbed)

Sunpad aft with storage below

Radio/MP3 with waterproof speakers

Wetbar including sink with electric barbecue and drawer refrigerator

Console and seat covers
























































09/15/2025 PRINCESS 68


























## **DISCLAIMER**

Whilst every care has been taken in the preparation of these particulars, their accuracy is not guaranteed. They are intended as guides only and as such do not constitute a part of any contract. A prospective purchaser is advised to check all particulars and where appropriate and at his own expense to employ a qualified marine surveyor to carry out a survey and/or to have an engine trial conducted, which if conducted by us shall not imply any liability on our part. All dimensions, performance figures & range notes given are approximate and should be treated as a guide only. Pictures may be from a brochure or of a similar vessel. Engine hours shown are correct at the time of preparation of the particulars, but will vary with usage. Availability of specific vessels may be subject to change, we therefore recommend you call for confirmation. N.B. Ribs, dinghies, water toys and out-board engines are not included in the sale unless other wise stated.

+44 (0) 1305 766 504 SALES@JDYACHTS.COM © JD YACHTS 2002 - 2025. ALL RIGHTS RESERVED.



