JYACHTS.

JD Yachts 80 The Esplanade Weymouth Dorset United Kingdom DT4 7AA

Tel: +44 (0)1305 766 504 sales@jdyachts.com



AXOPAR 37 SPORTS CABIN BRABUS LINE STORM

GBP 219,950 INC TAX

MAIN CHARACTERISTICS

Year: 2020

Hull Colours: White

Lying: Lymington, UK

Engine(s): 2 x 300 HP Petrol Mercury V8

Hours: 156

Length: 11.20 m / 36' 9"

Beam: 3.300 m / 10' 10"

Draft: 0.870 m / 2' 10"

Weight: 5 tons

Fuel Capacity: 730 litres / 160 gallons

Water Capacity: 95 litres / 21 gallons

Accommodation: 4 berths in 2 cabins

EXTRAS

- BRABUS Line Trim Package
- SidePower Bow Thruster with Remote Control
- Webasto Heating System
- Day Cruiser Aft Cabin Package
- Teak Laid Cockpit
- Cockpit Fridge
- Garmin Chartplotter
- Fusion Sound System
- Sunbed on Foredeck
- Aft Cabin Sunbed
- Targa Arch with Roof Rails
- Blue Exterior Mood Lights
- Diamond Stitched Niroxx Suede Interior Upholstery
- Diamond Stitched Niroxx Suede Upholstery to Sunpads

STANDARD SPECIFICATION

HULL & AMP; DECK

GRP hull and superstructure

Finished in classic white with black and carbon accents

Anti-skid finishing on deck and hatches

Spacious anchor box with drainage in bow

Large stowage locker on foredeck

Heavy duty rub rail in grey

Windscreen and side windows in toughened glass with light green tint

All hardware, pulpit and cockpit handles in hand polished 316 stainless steel

8 x cleats aft, central and forward

Self-draining deck with large diameter scuppers

Twin large fender storages on aft deck with cooler box function on Port side

Integrated bathing platforms in Esthec Platinum with white caulking

Telescopic bathing ladder

Integrated engine bracket for outboard engines

PROPULSION & AMP; STEERING

2 x Mercury V8 300HP

4-bladed revolution propellers

Hydraulic steering systems

SidePower bowthruster with docking remote

Hydraulics trim assist system

ELECTRICAL SYSTEMS

12vDC/24vDC domestic system

2 x Engine start batteries joined in parallel to supply 12vDC

2 x Service batteries

5 x Breakers for in house batteries

Battery for bow thruster

Bow thruster battery breaker

Shore power with 40AH charger located forward

Electric sunroof

Electric anchor winch

Fusion control unit

Search light

Fridge main cabin

2 x Channel amplifier

TANKAGE & AMP; BILGE SYSTEMS

730L fuel tank

95L fresh water tank

70L Grey water tank

Black waste with deck outlet

Forward bilge system Aft bilge system

HELM EQUIPMENT

Soft touch painted dashboard and console panels
Black painted helm panels
Illuminated push buttons
Seude covered steering wheel with Axopar logo
Garmin Chartplotter
Garmin intelliducer for depth and sea temperature
Garmin VHF 300i
SidePower Bow Thruster
Fusion MS Sound System
2 x Cup holders
Stainless steel grab rail
12V Power outlet
Compass

Access hatch to front cabin with sliding door

LAYOUT & AMP; SEATING

Walk-around cabin with open aft deck area and under deck storage Optional wet bar
Large sliding side doors on both sides of cabin
Manually operated sliding canvas roof with additional harbour cover
L-sofa with fixed table and walnut floor on threshold
Large storage compartment under aft sofa
Two front seats with flip-up front/swivel function and armrests
Optional sundeck on fore deck
Floor carpets in saloon and front cabin

FORWARD CABIN

Access via port side of helm
Forward cabin with lounge seating
Large queen size bed and fixed cupboard
Toilet with electric flush with septic tank
Privacy curtains for toilet compartment
Loading hatch from deck to front cabin
Large roof skylight and front window
Wide port lights with flush hatches.

AFT CABIN

Access via central saloon seating Double berth Side windows with privacy curtain

OWNER COMMENTS

Engine warranty until 2025.





















































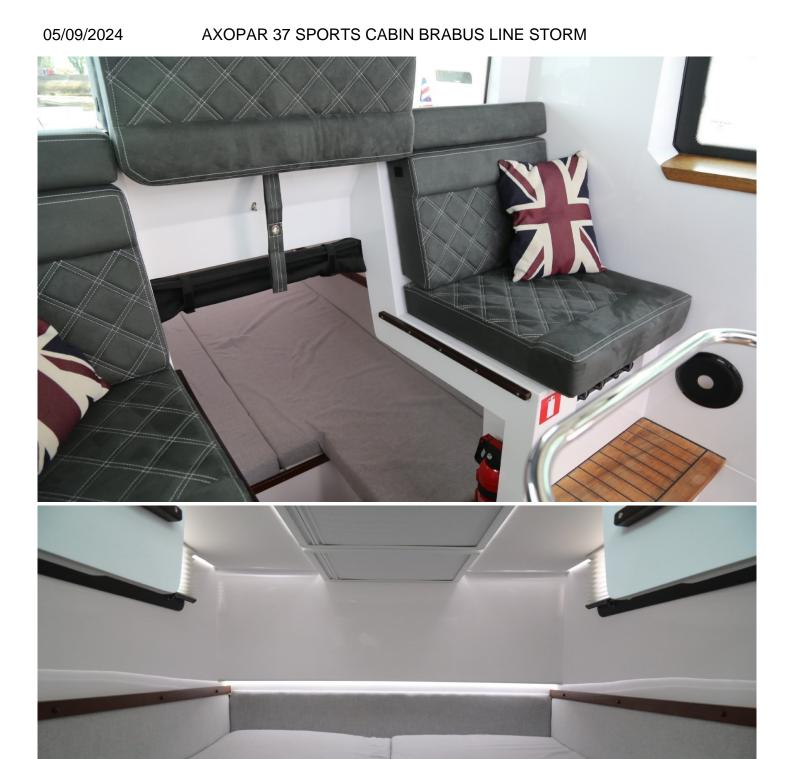

































DISCLAIMER

Whilst every care has been taken in the preparation of these particulars, their accuracy is not guaranteed. They are intended as guides only and as such do not constitute a part of any contract. A prospective purchaser is advised to check all particulars and where appropriate and at his own expense to employ a qualified marine surveyor to carry out a survey and/or to have an engine trial conducted, which if conducted by us shall not imply any liability on our part. All dimensions, performance figures & range notes given are approximate and should be treated as a guide only. Pictures may be from a brochure or of a similar vessel. Engine hours shown are correct at the time of preparation of the particulars, but will vary with usage. Availability of specific vessels may be subject to change, we therefore recommend you call for confirmation. N.B. Ribs, dinghies, water toys and out-board engines are not included in the sale unless other wise stated.

+44 (0) 1305 766 504 SALES@JDYACHTS.COM © JD YACHTS 2002 - 2024. ALL RIGHTS RESERVED.



